# Update: INTO OSU Faculty-Senate

# October 12<sup>th</sup> 2017 Bob Gilmour, Executive Director



**Oregon State** University

## Update: INTO OSU 2008 - 2018

- 1. Origins, Programs & Changing Landscape
- 2. Enrollments
- 3. Student Success
- 4. Financial

Origins: Why? The agreement between INTO and OSU brought together two partners with complimentary strengths



- Market Knowledge: thought leading, proprietary market intelligence
- **Global Reach:** INTO's global sales and marketing infrastructure based throughout the world
- **Expertise:** INTO's student-centric focus and leading proposition; expertise in pathway programs
- Investment in Physical Infrastructure: expertise in design and development of state-of-the-art teaching and residential facilities and the options for financing
- Global Alliance of Like-Minded Universities: A
  network of high quality and internationally focused
  institutions facilitating cross-institutional collaborations



- **Top-Ranked**: A leading research-intensive university brand
- **Track Record:** 40 plus year track record of English language training for international students
- Low level of International Enrollments: Overall International enrollments below 4% and declining
- Finance and investment: Access to low-cost finance for investment in the development of world-class teaching and residential facilities
- **Campus Environment and Amenities:** Spacious campus with room for growth

### INTO OSU Mission and Vision

#### • Mission

We empower our students to succeed in and contribute to a global community.

#### • Vision

Our vision at OSU is to create an inclusive and vibrant international university environment.

### Programs: INTO OSU Summary of Programs with Direct Entry Comparison

iBT/IELTS*	Academic English	Undergradu Pathway	ate	Graduate Pathway	Direct Entry
-	Foundation Prep	-		-	-
32/3.5	Level 1	-		-	-
38/4.0	Level 2	-		-	-
45/4.5	Level 3	-		-	-
50/5.0	Level 4	Term 1		-	-
60/5.5	Level 5	Term 2	Term 1	-	-
70/6.0	Level 6	Term 3	Term 2	Term 1	-
80/6.5	Enter Degree Program	Term 4	Term 3	Term 2	Enter Degree Program
-	-	Enter UG Sophomore		Term 3	-
-	-	-		Enter Graduate Degree Program	-
Total Enrollment Fall 2017	298 Enrolled	372 Enrolled		225 Enrolled	2930 Enrolled (to be confirmed)

## Changing Landscape: Pathway Sector - 2009

### **INTO**

OSU - Corvallis, OR



Ø Northeastern – Boston, MA



## **Changing Landscape: Pathway Sector - 2016**

**INTO** 

Cambridge

1<del>0</del>]3

- Wheelock Boston, MA Morrisville State College - Morrisville, NY
- U of North Texas Denton, TX
- CAL State Monterey Bay Monterey Bay, CA
- ③ U of Rhode Island Kingston, RI\*
- U of Rochester Rochester, NY\*

- 🐵 UCF Orlando, FL 🙆 U of Kansas - Lawrence, KS Auburn U - Auburn, AL Florida International U - Miami, FL
- Equisiana State U Baton Rouge, LA
- U of South Carolina Columbia, SC
- Adelphi U Garden City, NY
- American U-Washington, DC
- University of the Pacific Stockton, CA
- Oniversity of Illinois at Chicago Chicago, IL

#### 🕲 Kings

Pine Manor - Boston, MA Canisius College - Buffalo, NY

- Concordia College Bronxville, NY
- Marymount California U Rancho Palos Verdes, CA
- Rider U Lawrenceville, NJ
- 4 Kings Los Angeles Los Angeles, CA
  - \*partnership has been announced

2 Northeastern - Boston, MA U of Utah - Salt Lake City, UT Partnership Ended 11/2014 4 Pace - New York, NY

#### navitas

KAPLAN)

- WKU Bowling Green, KY Partnership Ended 12/2015
- U Mass Boston, MA
- 6 U Mass Dartmouth, MA
- 0 U Mass Lowell, MA
- 0 UNH Durham, NH
- Florida Atlantic U Ft. Lauderdale, FL

#### StudyGroup

James Madison - Harrisonburg, VA Long Island U - Long Island, NY 🕒 Widener - Chester, PA 10 Roosevelt U - Chicago, IL U of Vermont - Burlington, VT 2 - U of Maine Orono, ME Partnership Ended 7/2016 2 U of Southern Maine Portland, ME Partnership Ended 7/2016 4 Long Island U - Brooklyn, NY Merrimack College - North Andover, MA 49 California Polytechnic State U - San Luis Obispo, CA\* Texas A&M University-Corpus Christ - Corpus Christi, TX

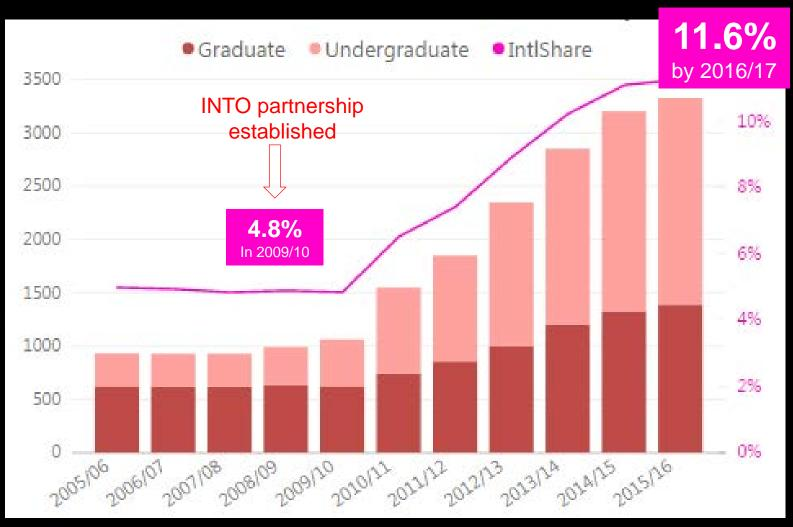
#### **1** Bridge

- Chadron State College Chadron, NE
- Colorado Mesa U Grand lunction, CO
- O Philadelphia U Philadelphia, PA
- 4 Husson U, Bangor ME
- Manhattanville College Purchase, NY
- Western New England U Springfield, MA
- Capital University Columbus, OH
- Concordia University Saint Paul St. Paul, MN
- Metropolitan State University of Denver Denver, CO

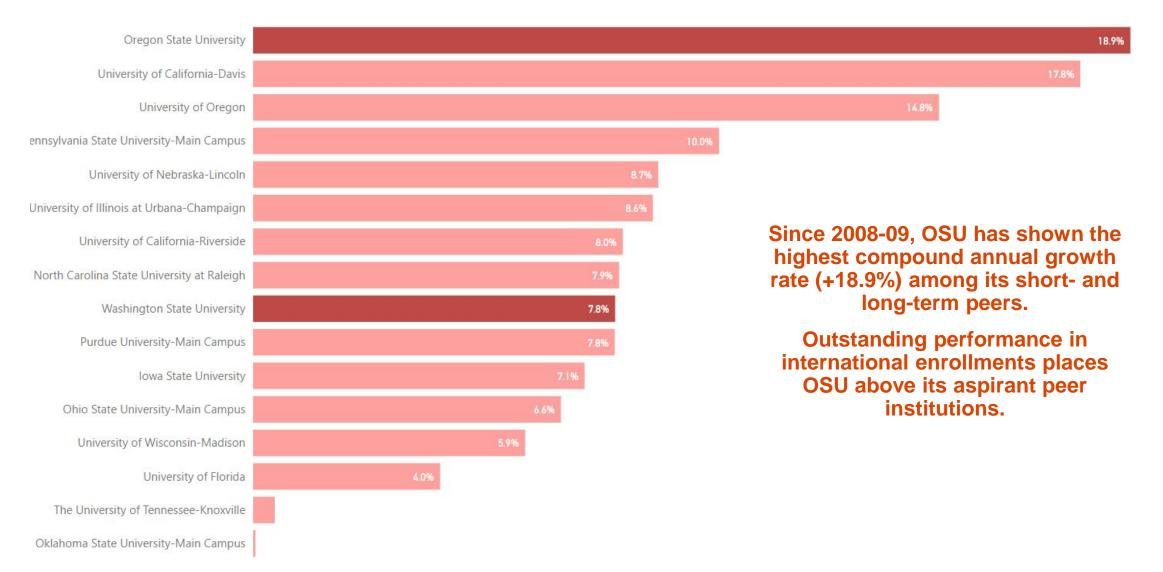


# Enrollment: INTO OSU has driven growth in international student numbers at OSU

Fall enrollments by international students at OSU and share of total student body



# Enrollment: OSU leads in international enrollment growth



## **Student Success: Undergraduate**

- After winter term 2017, 79% of the 15/16 UGPW cohort had progressed to OSU
- 84% were at OSU
- 89% were at OSU or another U.S. institution
- 2009-2010 Pathway 6-year graduation rate = 68% (61/90)\*
- 2009-2010 direct international 6-year graduation rate = 61% (73/119)\*
- Pathway progressors graduating 2015-16 = 3.11 average GPA
- Direct International graduating 2015-16 = 3.27 average GPA
- 60% of UG international students matriculated from an INTO OSU program

\* % does not include UGPW non-progressors or direct intl UG students not retained in freshman year

## Student Success: Graduate MBA & MEng

- After winter term 2017, 69% of the 15/16 GPW cohort had progressed to OSU
- 71% were at OSU
- 82% were at OSU or another U.S. institution
- 2012-2013 Pathway Progressor 3-year graduation rate = 92% (90/98)
- 2012-2013 direct international 3-year graduation rate = 83% (15/18)
- Pathway progressors graduating 2014-15 = 3.41 average GPA
- Direct International graduating 2014-15 = 3.50 average GPA
- 56% of Grad international students matriculated from an INTO OSU program
- 55 former Pathway students are currently enrolled in a Doctorate program

## **Student Success: International Student Barometer 2017**

42% response rate (385 of 897 students)

- 79% of students expressed overall satisfaction
- 83% said the university experience lived up to their expectations
- 84% were satisfied or very satisfied with the learning experience
- 77% said the program of study was worth the financial investment
- 74% of students would encourage or actively encourage people to apply
- 92% said there was a friendly attitude towards international students at OSU

## Financial

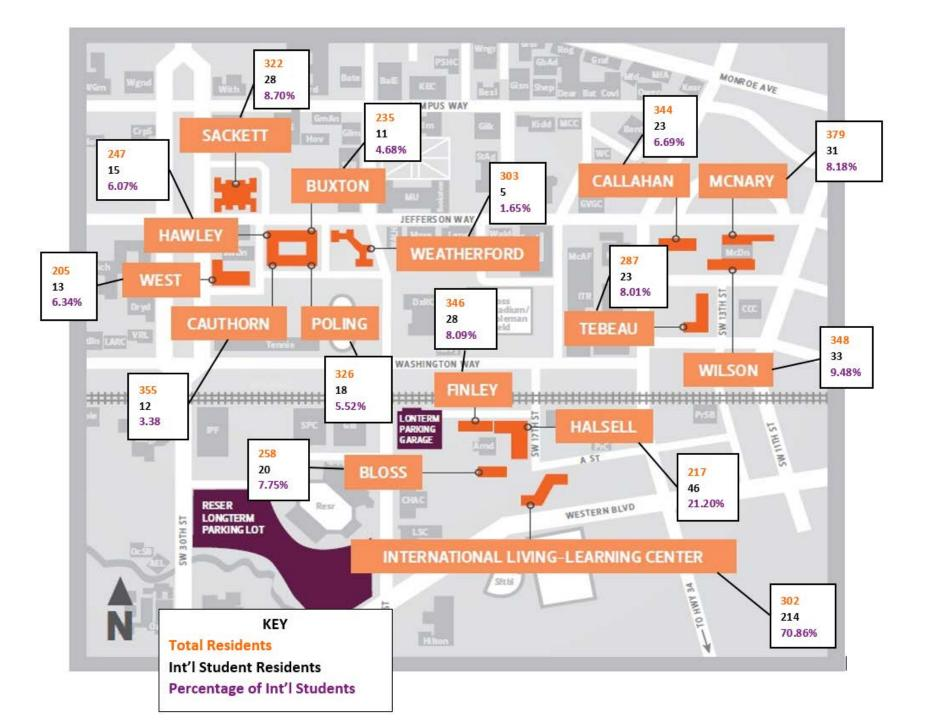
- Zero cost to OSU
- Since FY11, PW progressors generated \$118.3m in gross tuition (\$81.7m net after fees, allocations to financial aid and budget for graduate remissions)
- Of the \$81.7m net, \$53m went to academic colleges and departments and \$28.7m to support units

## Thank you for your help and support!



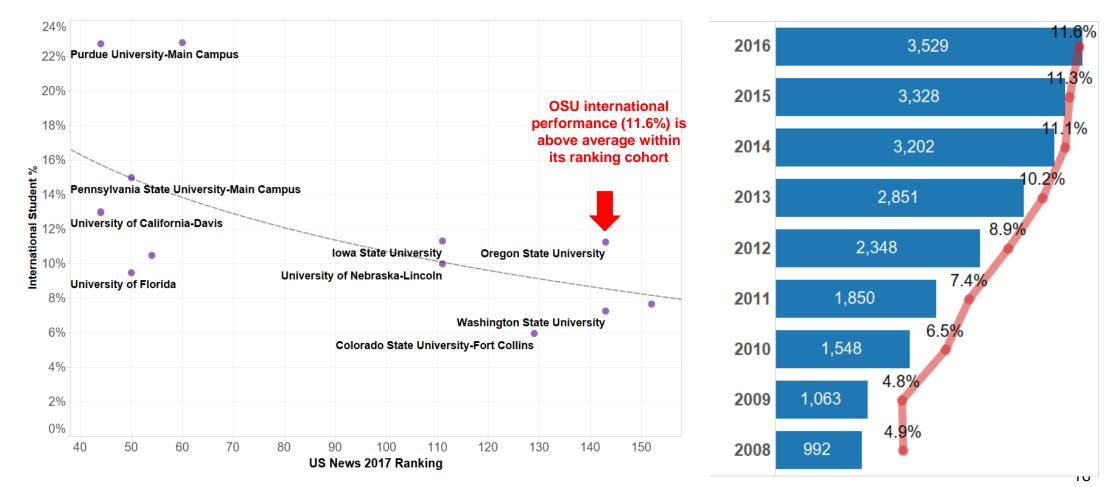


## **Additional Informational Slides**



# Enrollment: OSU is more international than similarly ranked peers

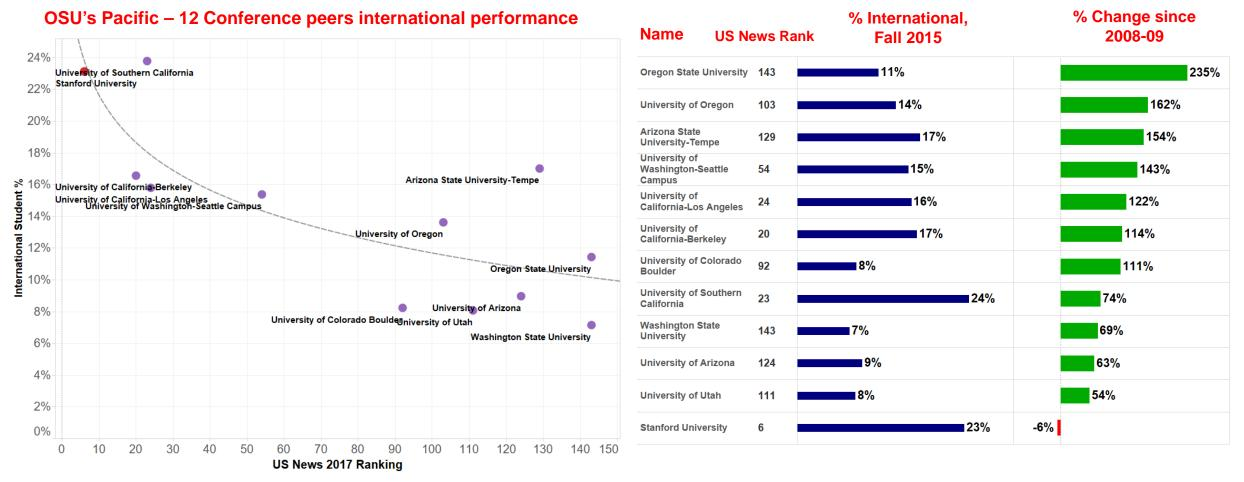
OSU has increased its international student population from 4.9% to 11.6% between 2008 and 2016. As a result, OSU has become more international compared to similarly ranked peers



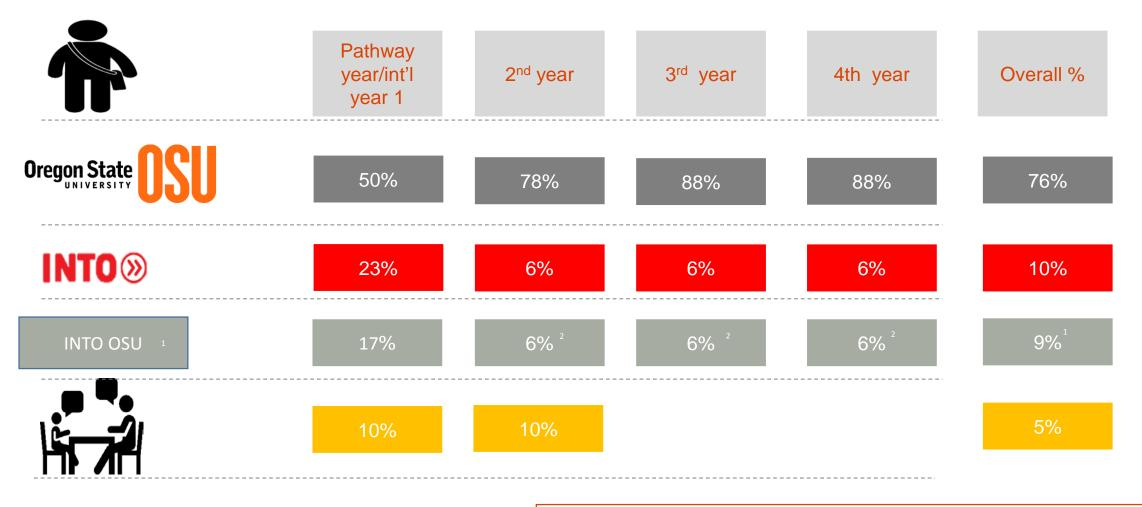
OSU's short- and long-term (aspirant) strategic peer group comparison

OSU's international enrollments, Fall 2008 - Fall 2016

# Enrollment: OSU now has international student body more comparable to PAC-12 peers



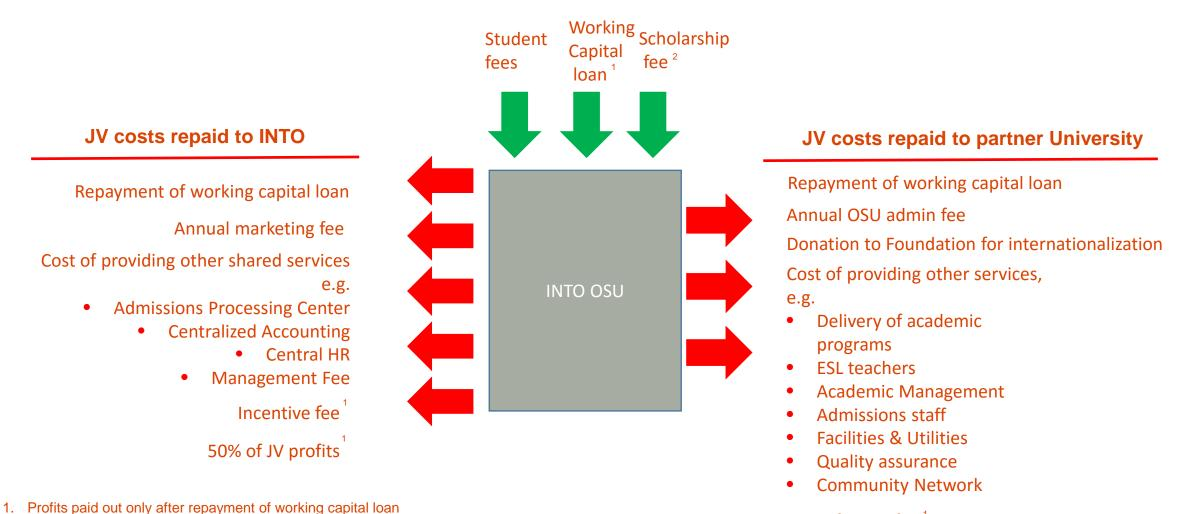
### Gross tuition at OSU over 4 years for a Pathway Student



- 1. Profits split 50/50 OSU & INTO once working capital loan is paid off
- 2. 100% of these 6% payments to the JV funds OSU international recruitment activity and scholarships.

Key	% taken by university	% taken by INTO	% taken by JV	% taken by agent

# **INTO & OSU provided upfront working capital for the partnership, which then reimburses both partners for costs incurred and splits profits 50/50**



Scholarship fee is 6% of pathway students' year 2,3 and 4 fees per year, used to incentivise enrolment

50% of JV profits<sup>1</sup>